


GUIDE 1: REFORMING SCHOOL MONITORING

Program Theory and Measuring Outcomes



This case study is based on the J-PAL Study "Primary Education Management in Madagascar" by Esther Duflo, Gerard Lassibille, and Trang van Nguyen.

J-PAL thanks the authors for allowing us to use their paper.

KEY VOCABULARY

Hypothesis: a proposed explanation of and for the effects of a given intervention. Hypotheses are intended to be made ex-ante, or prior to the implementation of the intervention.

Indicators: metrics used to quantify and measure specific short-term and long-term effects of a program **Logical Framework (LogFrame):** a management tool used to facilitate the design, execution, and evaluation of an intervention. It involves identifying strategic elements (inputs, outputs, outcomes and impact) and their causal relationships, indicators, and the assumptions and risks that may influence success and failure

Theory of Change (ToC): describes a strategy or blueprint for achieving a given long-term goal. It identifies the preconditions, pathways and interventions necessary for an initiative's success

INTRODUCTION

Over the last 10 years, low-income countries in Africa have made striking progress in expanding coverage of primary education. However, in many of these countries the education system continues to deliver poor results, putting the goal of universal primary school completion at risk. Incompetent administration, inadequate focus on learning outcomes, and weak governance structures are thought to be some of the reasons for the poor results. This case study will look at a program which aimed to improve the performance and efficiency of education systems by introducing tools and a monitoring system at each level along the service delivery chain.

.....

Madagascar School System Reforms: "Improving Outputs not Outcomes"

Madagascar's public primary school system has been making progress in expanding coverage in primary education thanks in part due to increases in public spending since the late 1990s. As part of its poverty reduction strategy, public expenditure on education rose from 2.2 to 3.3 percent of GDP between 2001 and 2007. In addition to increased funding, the government introduced important reforms such as the elimination of school fees for primary education, free textbooks to primary school students, public subsidies to supplement the wages of non–civil service teachers in public schools (in the past they were hired and paid entirely by parent associations), and new pedagogical approaches.

The most visible sign of progress was the large increase in coverage in primary education in recent years. In 2007, the education system enrolled some 3.8 million students in both public and private schools—more than twice the enrolment in 1996. During the last 10 years, more than 4000 new public primary schools have been created, and the number of primary school teachers in the public sector more than doubled.

While this progress is impressive, enormous challenges remain. Entry rates into grade 1 are high, but less than half of each cohort reaches the end of the five-year primary cycle. Despite government interventions, grade repetition rates are still uniformly high throughout the primary cycle, averaging about 18 percent. Furthermore, test scores reveal poor performance: students scored an average of 30 percent on French and 50 percent on Malagasy and mathematics.

Discussion Topic 1

Madagascar school system reforms

- 1. Would you regard the reforms as successful? Why or why not?
- We want to get at the <u>difference</u> <u>between outputs</u> and <u>outcomes</u>.

Improving outputs like enrolment, number of teachers or schools may be necessary, but in this example it is not sufficient to reach our final outcome (e.g. Learning).

- 2. What are some of the potential reasons for why the reforms did not translate into better learning outcomes?
- There are both potential supply (education system) and demand (parents and children) challenges that need to be addressed in order to achieve out outcome goals.
- Supply side examples: Qualification of teachers, no textbooks, etc.
- Demand side examples: Poverty which requires children to work rather than attend school, returns to education are (perceived to be) low, etc.

PROBLEMS REMAIN ...

As the starting point of the study, researchers worked with the Ministry of Education to identify the remaining constraints in the schooling system. A survey conducted in 2005 revealed the following key problems:

1. Teacher absenteeism: At 10 percent, teacher absenteeism remains a significant problem. Only 8 percent of school directors monitor teacher attendance (either by taking daily attendance or tracking and posting a monthly summary of attendance), and more than 80 percent fail to report teacher absences to sub-district and district administrators.

2. Communication with parents: Communication between teachers and parents on student learning is often perfunctory, and student absenteeism is rarely communicated to parents.

3. Teacher performance: Essential pedagogical tasks are often neglected: only 15 percent of teachers consistently prepare daily and biweekly lessons plans while 20 percent do not prepare lesson plans at all. Student academic progress is also poorly monitored: results of tests and quizzes are rarely recorded and 25 percent of teachers do not prepare individual student report cards.

Overall, many of problems seem to be result of a lack of organization, control and accountability at every stage of the system, all of which are likely to compromise the performance of the system and lower the chance of the reforms being successful.

INTERVENTION

In order to address these issues, the Madagascar Ministry of Education seeks to tighten the management and accountability at each point along the service delivery chain (see Figure 1) by making explicit to the various administrators and teachers what their responsibilities are, supporting them with teaching tools, and increasing monitoring.

The ministry is considering two approaches to evaluate¹:


1. Top-Down

Operational tools and guidebooks which outline their responsibilities are given to the relevant administrators. During a meeting, administrators are trained on how to carry out their tasks, and their performance criteria are clarified. This is followed up by regular monitoring of their performance, which is communicated through (sub-) district report cards to higher levels.

2. Bottom-Up

This program promotes the ability of parents to monitor their schools and hold teachers accountable when they perform below expectation. Report cards with easy-tounderstand content are given to parents and members of poor rural communities. They contain a small set of performance indicators, information on enrolments and school resources, as well as data that allow a school's performance to be compared that of other schools (see Appendix). In addition, greater community participation in school-based management is encouraged through structured school meetings in which staff of the school, parents, and community members review the report card and discuss their school improvement plan.

FIGURE 1: EDUCATION SYSTEM



Discussion Topic 2

Intermediate and final outcomes

 Before setting up the RCT, researchers carefully analyzed the existing problem. Why do you think this is important as a starting point of an evaluation?

Answer

¹ The actual evaluation included further interventions such as training of teachers. For more details, please refer to the paper. For pedagogical reasons, we focus only on two approaches in this case study.

The evaluation starts with a needs assessment. Researchers talk with people involved in different levels of the education system to understand what the constraints are. A thorough understanding of the needs and current problems are essential to design an effective intervention and identify the causal chain how an intervention can affect outcome**S**.

2. What are the intermediate and ultimate goals that this program hopes to achieve?

Answer

Some of the intermediate outcomes include tools delivered, tools used, monitoring report cards filled out and communicated, number of parentteacher meetings and attendance.

3. What is the key hypothesis being tested through this impact evaluation?

Answer

Key hypotheses may be: Providing teaching tools will improve the quality of teaching. Local accountability systems are more effective than top-down systems in improving learning outcomes than top-down systems.

THEORY OF CHANGE

A theory of change (ToC) identifies the causal link between the intervention and the final outcome. Figure 2 shows one way in which a ToC can be structured.

For example, a program or intervention is implemented to address a specific problem identified in the needs assessment (e.g. low literacy levels). The intervention (e.g. text books) may lead to outputs (e.g. students usage of textbooks) through which intermediary outcomes (e.g. reading skills) could be affected. These may lead to longerterm outcomes (e.g. drop-out rates, employment outcomes). An underlying assumption of this ToC is that students do not already have text books.

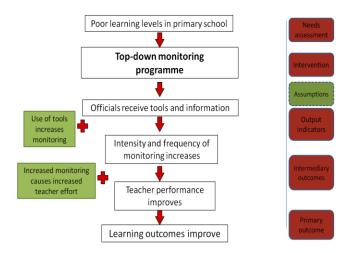
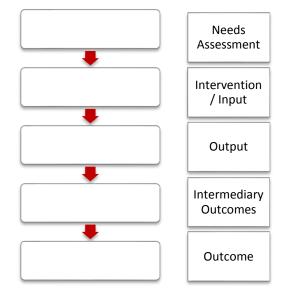


FIGURE 2: THEORY OF CHANGE



Discussion Topic 3

Theory of change

 Draw out the causal chain using the format in Figure 2 for each of the Bottom-up and Top-down interventions (use a separate ToC for each).

Answer

potential ToCs are below. Note that there are many other potential ToCs - also depending on the exact research question / hypothesis one wants to evaluate.

2. What are the necessary conditions/assumptions underlying these ToCs?

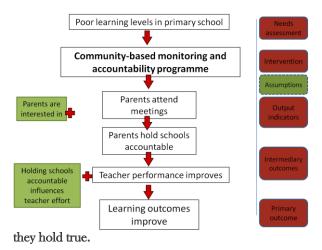
Answer

Some assumptions are in green below.

WHAT DATA TO COLLECT? DATA COLLECTION AND MEASUREMENT

Before deciding which data to collect, you need to be very clear on the outcome you are targeting and in what way the intervention is theorized to impact this outcome. In other words, identifying a key hypothesis and theory of change at the beginning of an evaluation helps you to decide what information to collect.

For each step of the theory of change, we need to identify indicators (what to measure) and instruments (how to collect data). Continuing with the example of the text book program, an indicator could be reading level of students and the instrument could be standardized reading tests. In addition, we need to



Discussion Topic 4

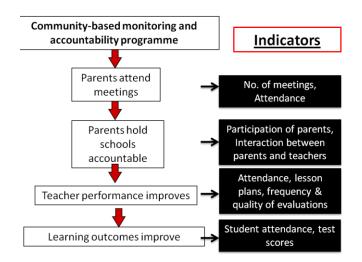
Measuring outcomes and indicators

1. Which indicators would you measure at each step in the ToCs you drew up?

Answer

[It is easier to do this by translating your ToC into a logical framework as shown below.]

Some of the indicators are added to the ToCs – see below.



collect data on our assumptions to see whether or not

2. How would you collect data for these indicators? In other words, what instruments would you use? Do you

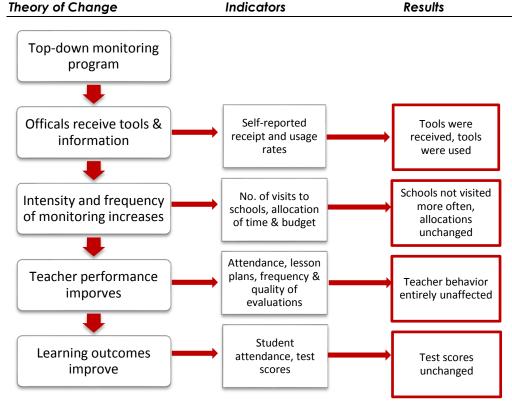
Top-down monitoring Indicators progr<u>a</u>mme Self-reported receipt and Officials receive tools & information usage rates Intensity and frequency of No. of visits to schools, allocation of time & budget monitoring increases Attendance, lesson plans, Teacher performance frequency & quality of improves evaluations Student attendance, test Learning outcomes improve scores

foresee challenges with these forms of data collection?

HOW TO INTERPRET THE RESULTS

The evaluation found that the bottom-up approach led to successful results. Attendance at meetings between teachers and community members was high, and although communication between teachers and parents did not change, teachers improved the quality of teaching as shown by an increase in lesson plans and test scores.

However, the findings of the top-down intervention were quite different.



Discussion Topic 5

Interpreting the results

1. How do you interpret the results of the Topdown intervention?

Answer

Monitors received the tools but schools were not visited more often. Teacher behavior subsequently did not change and test scores were not affected.

2. Why is it important to interpret the results in the context of a program theory of change?

Answer

Identifying were the causal chain broke down can be essential in knowing how to reform an existing program.

What are the policy implications? How might you respond to these findings?

Answer

Rather than saying: "The program doesn't work" (black box), one can try to fix the link were the chain broke down, e.g. by incentivizing monitors differently to visit schools.